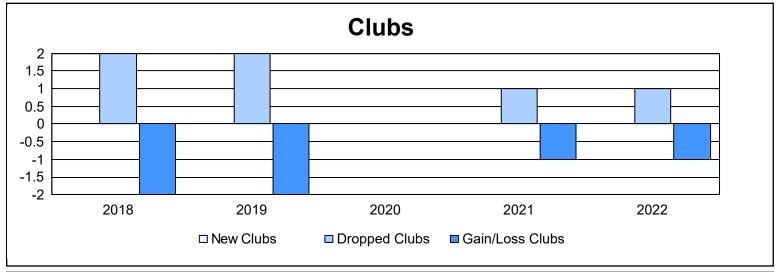
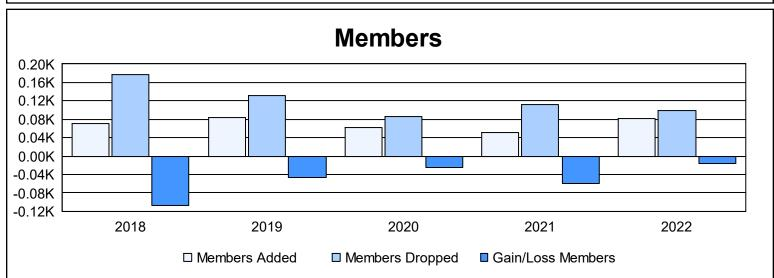
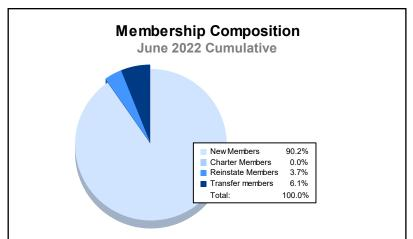
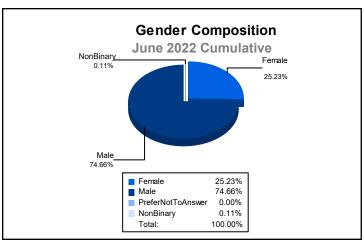
District 9 MC As of June 2022 Cumulative

Year	New Clubs	Dropped Clubs	Gain/ Loss Clubs	New Members	Charter Members	Reinstate Members	Transfer Members	Total Member Added	Total Members Dropped	Gain/ Loss Members
2017-2018	0	2	-2	62	0	4	5	71	178	-107
2018-2019	0	2	-2	71	1	3	9	84	131	-47
2019-2020	0	0	0	50	0	3	8	61	86	-25
2020-2021	0	1	-1	48	0	2	2	52	112	-60
2021-2022	0	1	-1	74	0	3	5	82	98	-16
Average	0	1	-1	61	0	3	6	70	121	-51









MBR0065 Page 2 of 2 9/12/2022 2:36:11PM